

# From She



by Liza Paul



# HOUGHTON MIFFLIN HARCOURT School Publishers

PHOTOGRAPHY CREDITS: Cover © James Schnepf/Getty Images. 1 G.K. & Vikki Hart/PhotoDisc. 2 G.K. & Vikki Hart/ PhotoDisc. 3 © SuperStock/Age Fotostock. 4 James Schnepf/Getty Images. 5 Rob Walls/Alamy. 6 Peter Glass/Alamy. 7 @bbbrrn/iStockPhoto.com. 8 Peter Essick/Aurora/Getty Images. 9 Andy Crawford/Getty Images. 10 Somos/Veer/Getty Images.

Copyright © by Houghton Mifflin Harcourt Publishing Company

All rights reserved. No part of this work may be reproduced or transmitted in any form or by any means, electronic or mechanical, including photocopying or recording, or by any information storage and retrieval system, without the prior written permission of the copyright owner unless such copying is expressly permitted by federal copyright law. Requests for permission to make copies of any part of the work should be addressed to Houghton Mifflin Harcourt School Publishers, Attn: Permissions, 6277 Sea Harbor Drive, Orlando, Florida 32887-6777.

Printed in China

ISBN-13: 978-0-547-02835-4 ISBN-10: 0-547-02835-0

1 2 3 4 5 6 7 8 0940 18 17 16 15 14 13 12 11

If you have received these materials as examination copies free of charge, Houghton Mifflin Harcourt School Publishers retains title to the materials and they may not be resold. Resale of examination copies is strictly prohibited.


Possession of this publication in print format does not entitle users to convert this publication, or any portion of it, into electronic format.

- A sheep is an animal with lots of fur.
- The sheep's fur is a thick, warm coat called a fleece.


  The fleece can be made into a nice, warm sweater.



- How does the thick, warm coat of a sheep get made into yarn?
- How does the yarn get made into a nice, warm sweater?



- A farmer takes care of his herd of sheep all year.
- The farmer makes sure the sheep are healthy. Healthy sheep make good yarn.



- By spring, the farmer is looking for his tools.
- He will soon shear the sheep.

  This means he will

  cut the fleece off each sheep.

  That helps the sheep stay cool.

  By winter, the fleece will grow back.



- First, the sheep stands on a special table.

  The farmer brushes the fleece to clean it.
- Next, the farmer wets and combs the fleece.

  The fleece must be clean and straight.



- Then the farmer trims the sheep. He uses a special tool that is a kind of razor.
- The farmer starts trimming on the sheep's back.

  Then the farmer trims on the sides and shoulders.

  Finally, the farmer trims on the sheep's head.



- Now the farmer has a bunch of wool.


  But the wool isn't ready yet.
- It must be washed.

  Sometimes it is put in dye.

  Dye gives the wool color.



Then the wool is spun.
 During spinning,
 strands of wool twist together.
 The twisted strands make yarn.



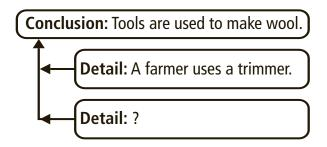
People can knit the yarn to make a sweater.

And a nice, warm sweater is perfect for a cold day!



## **Responding**

TARGET SKILL Conclusions Many tools are used to make wool. Copy the chart. List one detail, from the story, about a tool used to make wool.



#### **Write About It**

**Text to Text** Think of another book that tells how something is made. Write a few sentences that give instructions on how to make it.

#### TARGET VOCABULARY

delicious spinning duplicated strands

dye weave

sharpening yarn

- TARGET SKILL Conclusions Use details to figure out more about the text.
- TARGET STRATEGY Summarize Stop to tell important ideas as you read.
- **GENRE Informational text** gives facts about a topic.

Level: J

**DRA:** 18

**Genre:** 

Informational

**Strategy:** 

**Summarize** 

**Skill:** 

Conclusions

**Word Count: 266** 



### HOUGHTON MIFFLIN Online Leveled Books





